Reg No.:______ Name:_____

APJ ABDUL KALAM TECHNOLOGICAL UNIVERSITY

Fifth semester B.Tech degree examinations (S) September 2020

Course Code: CE303

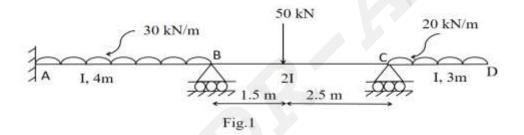
Course Name: STRUCTURAL ANALYSIS -II

Max. Marks: 100 Duration: 3 Hours

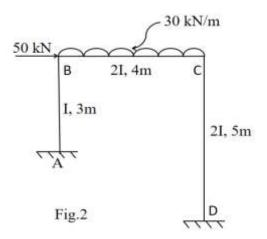
PART A

Answer any two full questions, each carries 15 marks. Marks

1 Analyse the continuous beam given in Fig.1 using Three moment equation. Also (15) draw SFD and BMD.



- 2 a) Write three moment equation and mention the terms involved it. (4)
 - b) How will you account for support settlement in the analysis of continuous beams (3) by three moment equation?
 - c) Analyse the continuous beam given in Fig.1 by Slope deflection method and draw (8) BMD.
- Analyse the portal frame given in Fig.2 using Slope deflection method and draw (15) BMD.



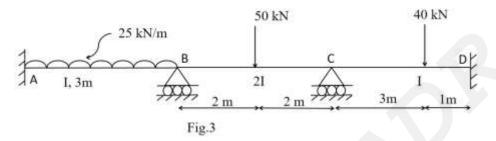
Page 1 of 3

PART B

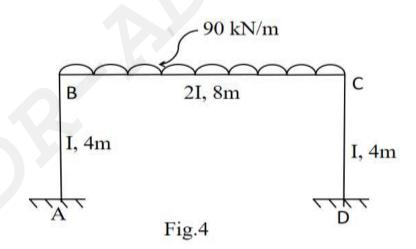
Answer any two full questions, each carries 15 marks.

- 4 a) Differentiate between absolute stiffness and relative stiffness.
 - b) Analyse the continuous beam given in Fig.3 by Moment distribution method and (10) draw BMD.

(5)



- 5 a) With the help of suitable figures, list the conditions under which a portal frame (5) may sway laterally.
 - b) Write down the analysis procedure of a continuous beam by Kani's method. (5)
 - c) What do you understand by support settlement and how does it affect the final (5) moments in a continuous beam?
- 6 Analyse the portal frame in Fig.4 by Kani's method and draw BMD. (15)



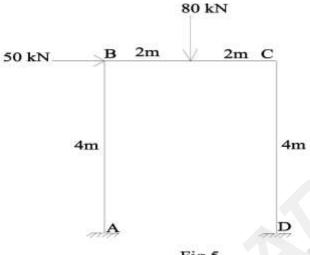
PART C

Answer any two full questions, each carries 20 marks.

- Analyse and draw bending moment and twisting moment diagrams for a beam (20) semi circular in plan, and supported on three equally spaced hinges. The radius of the beam is 3.5 m and it carries a udl of 20 kN/m.
- 8 a) Derive the expression for deflection at free end of a beam in the shape of a (8) quadrant of a circle in pla, fixed at one end, with a point load at the free end.

03000CE303092001

b) Calculate the plastic moment capacity of the portal frame shown in Fig.5 assuming (12) same plastic moment for all members.



- Fig.5
- 9 a) List the assumptions in Plastic theory.

- (5)
- b) Define shape factor and derive the same for a circular section of diameter D. (7)
- c) Calculate the plastic moment capacity of the continuous beam shown in Fig.6. (8)

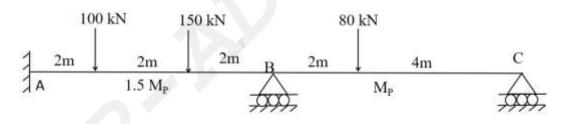


Fig.6
